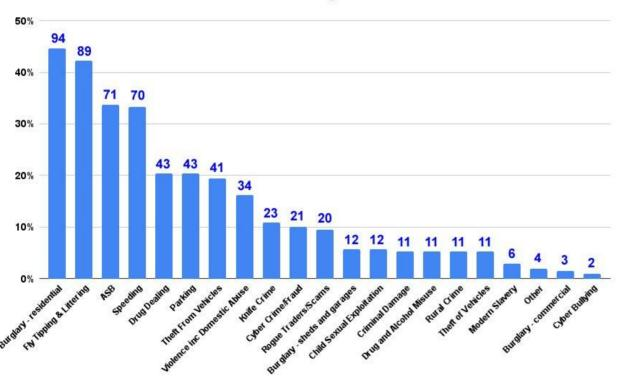
Chiltern & South Bucks Policing Issues Forum



Survey of Residents' Concerns October 2022

Residents' Concerns – October 2022 Survey

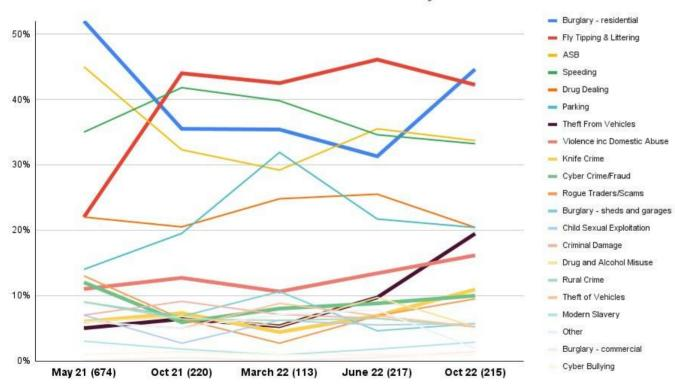




- Residential Burglary #1 concern for first time since May 2021
- Usual leading 4, including current focus areas Serious Acquisitive Crime, ASB and Speeding
- Share in 'Theft from a Vehicle' vote doubled - most likely driven by catalytic convertor theft
- Speeding #1 concern in hotspots Missendens and Chesham

Residents' Concerns – May 2021 to October 2022





- Consistent top 4: Burglary, Fly
 Tipping & Littering, ASB, Speeding
- Sharp uptick in Burglary concern back to #1
- Fly tipping introduced as category in Oct 21, previously Littering
- Share in 'Theft from a Vehicle' vote consistently on the rise
- Other rising trends Violence inc Domestic Abuse, Cyber Crime/Fraud, Knife Crime

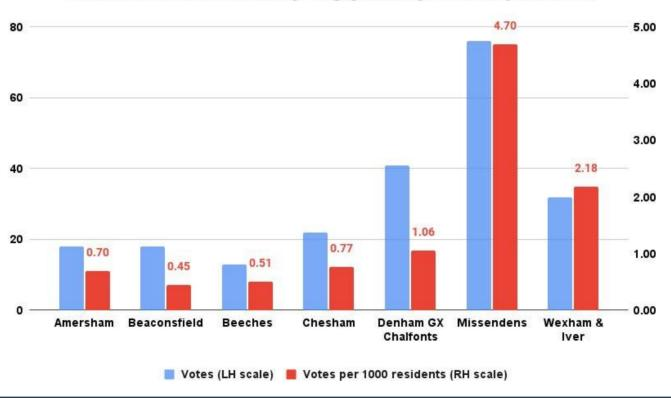
Main Concerns by Community Board Area

Top Residents' Concerns by Community Board Area - October 2022 C&SB Forum Survey			
Amersham and Villages	Residential Burglary (61%)	Fly Tipping & Littering (40%)	Drug Dealing (33%)
Beaconsfield & Chepping Wye	ASB (55%), Violence against a Person (55%)		Residential Burglary (47%)
Beeches	Residential Burglary (65%)	ASB (41%), Drug Dealing (41%)	
Chesham and Villages	Speeding (55%)	Residential Burglary (46%)	ASB (37%)
Denham, GX and Chalfonts	Fly Tipping & Littering (60%)	Residential Burglary (55%)	ASB (40%)
Missendens	Speeding (51%)	Fly Tipping & Littering (47%)	Residential Burglary (28%)
Wexham and Iver	Residential Burglary (50%)	ASB (41%), Theft from Vehicles (41%)	
Under 18's	Residential Burglary (75%)	Fly Tipping & Littering (50%)	ASB (31%), Theft from Vehicles (31%)

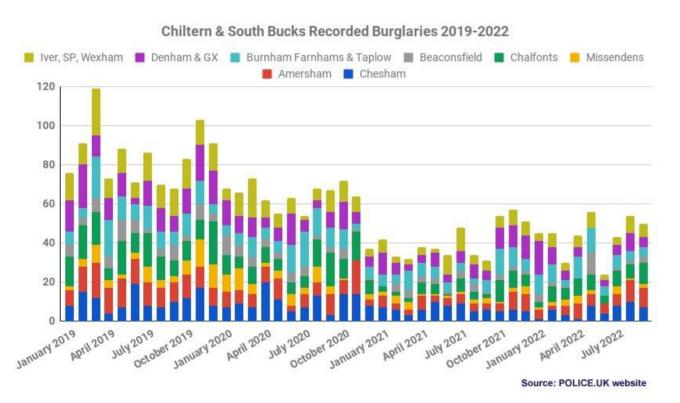
- Return of Residential Burglary concern clearly evident top 3 across the board
- Speeding still #1 in hotspots Chesham and Missendens
- Sample sizes useful in Missendens, Denham GX and Chalfonts and Wexham and Iver, less so in Amersham, Chesham,
 Beaconsfield and Beeches

Engagement by Community Board Area





Burglaries – January 2019 to October 2022

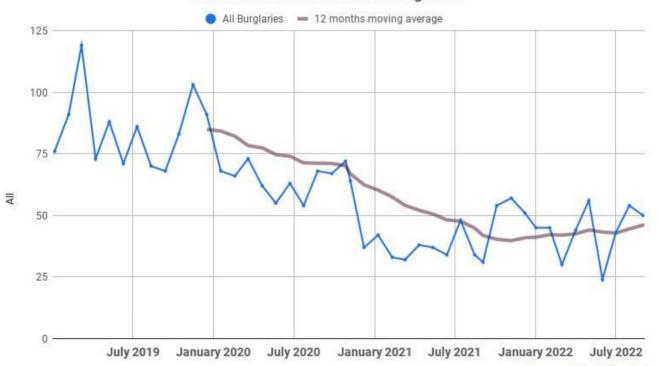


- Reported numbers still below prepandemic levels but yoy comparisons show ~33% increase
- "Now aligned to offending rates in other districts. At increased risk are affluent areas of rural towns."



Burglaries – January 2019 to October 2022

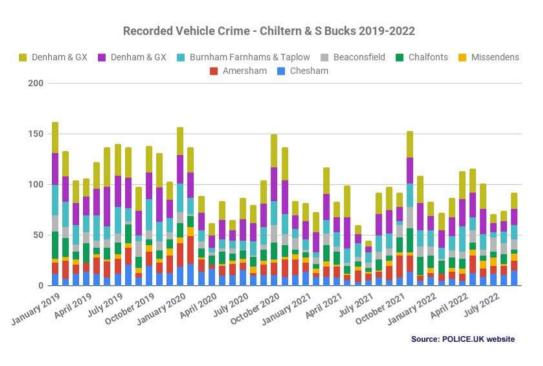
Chiltern & South Bucks total Burglaries

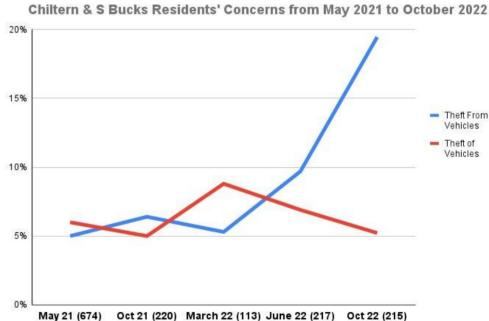


Total burglaries 12-month moving average rising for the past 12 months.

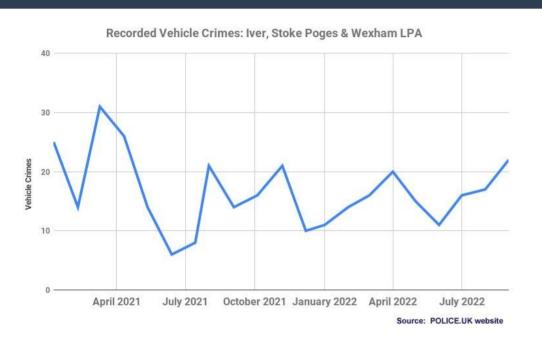
Source: Police.UK website

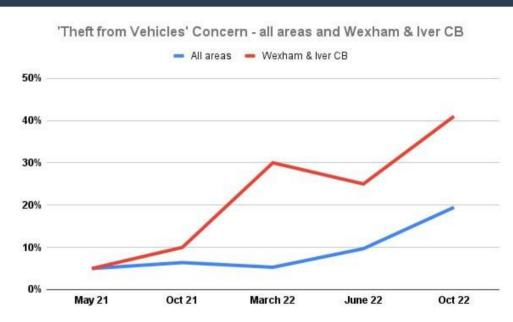
Vehicle Crime: Reported Incidences and Residents' Concerns





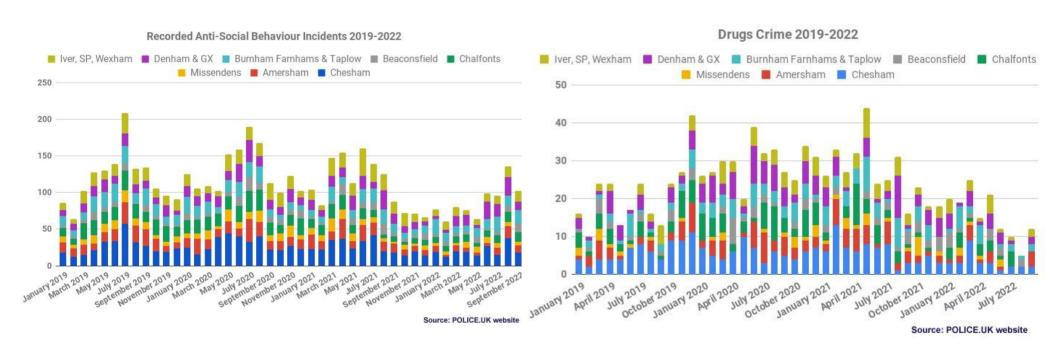
Vehicle Crime – Wexham and Iver






- NUMEROUS social media posts re catalytic convertor, keyless car thefts not so evident in reported numbers?
- Heightened level of concern reflecting violent nature of catalytic convertor gangs?
- "One of the more common victim-based crimes." Residents of ALL areas should be aware and taking precautions

ASB and Drugs – Recorded Crime 2019-22



• More graphs, data available at www.csb-forum.org/nov22-meeting/, also latest TVP newsletters etc

Thank You



Web: www.csb-forum.org

Twitter: @CSBForum

Facebook: https://www.facebook.com/ groups/csbforum

- supporting the process for identifying and setting areas of focus for the Chiltern & South Bucks LPA Neighbourhood Police teams.
- promoting meaningful engagement between local residents and Neighbourhood Police teams.
- encouraging community engagement, by individuals, businesses and other stakeholders.
- our overall goal is to help make the Chiltern & South Bucks community more resilient, and for Chiltern and South Bucks to be a better, safer place to live and work.